

Pilot Project - Atmospheric Precipitation -Protection and efficient use of Fresh Water: Integration of Natural Water Retention Measures in River basin management

Service contract n ENV.D.1/SER/2013/0010

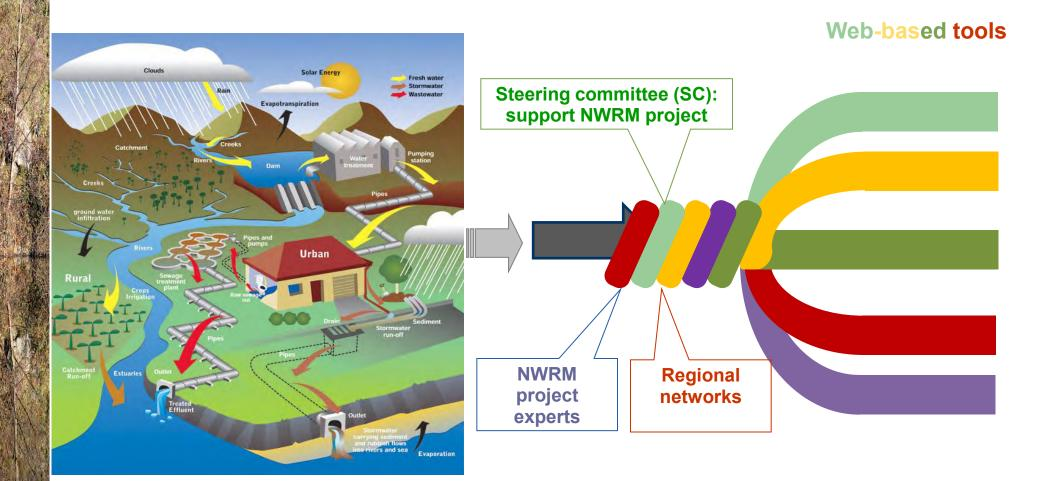
Introduction to the project web-based tools

Natacha Amorsi & Benoît Fribourg-Blanc OlEau





Transform complex information in knowledge system





The objectives

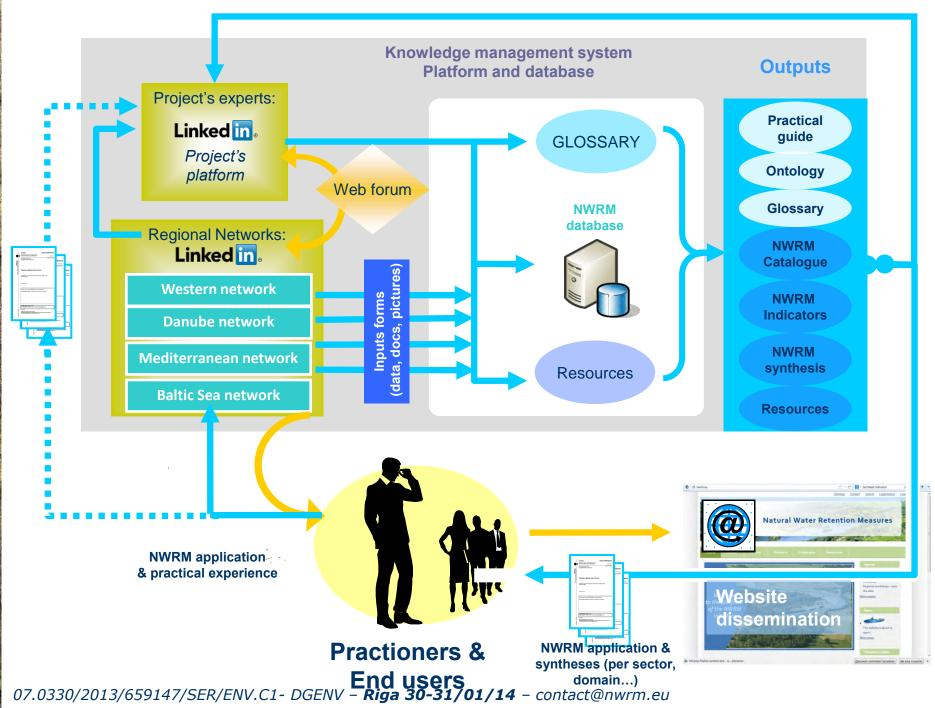
- Develop a shared online knowledge based to allow common understanding and aggregation of knowledge on NWRM at EU level
- Contribute to develop the sharing of good practices in designing, selecting and monitoring of NWRMs
- Establish a practical guide to allow the platform user to identify main information to implement NWRMs

The key components

A set of tools

- Gathering the concepts and their connections: The glossary
- Gathering the expertise: 4 regional fora
- Gathering the knowledge: the catalogue of NWRMs and case studies
- Understanding how to use these: the practical guide

NWRM Platform: nwrm.eu

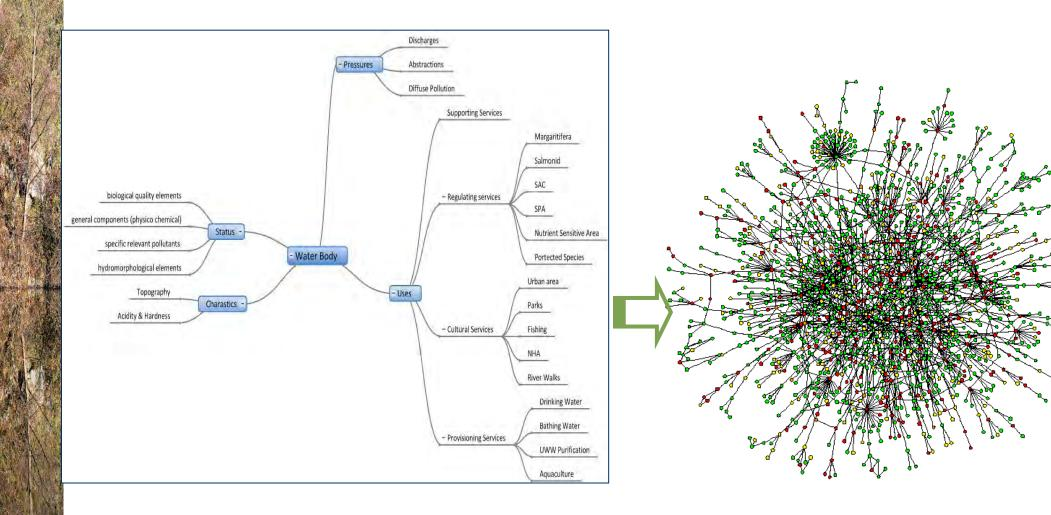


Practical guide presentation, now welcome Pierre Strosser

Thank you for your attention Natacha Amorsi, Benoit Fribourg-Blanc, contact@nwrm.eu

07.0330/2013/659147/SER/ENV.C1- DGENV - Riga 30-31/01/14 - contact@nwrm.eu

The glossary: establish ontology



Glossary

- Where: on the project website
- How: simple interface to create/update (Log in)

Content:

- dictionary (Term, definition, other useful term for understanding, associated term and theme, illustration, reference documents, link to other definitions on the web, version)
- Iterative process: first set proposed by core group, then publication/promotion on web-based forum
- Later development to map the content, link to DB

What:

- create a term and definition,
- update a definition,
- manage/moderate, check links regularly

Last contributions used to feed website homepage

NWRM Web FORA

Where: Open LinkedIn group with EU + 4 regions

Content:

- Summary introduction of NWRM project and actions
- An iterative process:
 - questions identified by core group, deadline for contributions,
 - regional/discipline/thematic moderation (complete expressed views, provide arguments to have experts react),
 - summarise and propose stable conclusions for the database
 - Close the question and launch a new set

How to expand interest:

- Public forum
- Last contributions used to feed website homepage
- Invite experts to join

Filling the Database with cases studies

Where: on the project platform and via a tool to collect data

Content:

- A wide set of structured information on case studies and NWRMs
- An ambitious target: case studies and NWRMs in all EU28 MS
- An iterative process:
 - First round of collection to identify key difficulties
 - Sharing of the approach with other projects to find synergies

What:

- An input tool with QA/QC,
- a database,
- visualisation of the content,

Last contributions used to feed website homepage



Practical guide

Pierre Strosser Presentation

Thank you for you attention



Conclusion

- A long term project and web tools
- The need to consider from the start the potential end-users
- The selection / structuration of good knowledge
- The need to develop useful and flexible tools for end users